Worksop Nottinghamshire

STATION PROFILE

365K ANNUAL FOOTFALL* 7,000+ AV.WEEKLY FOOTFALL

VIRTUAL 360 TOUR AVAILABLE!

Worksop is a railway station which serves the local community of Worksop in Nottinghamshire. The station has two platforms which carry passengers to key locations such as Sheffield, Lincoln and Leeds. The station benefited from a refurbishment in 2018 which saw the station adopt a fresh new colour scheme to modernise the look and feel of the station.



POP-UP RETAIL OPPORTUNITY

SITE – STATION CAR PARK

The station car park offers a large open-spaced area which could be utilised to set up a pop-up retail outlet. Passengers enter and exit the station via the front doors which are located via the car park, meaning that footfall around this area is extremely high. The station sees a high number of commuters each day, currently there is not many retail options for passengers commuting in the morning peak.



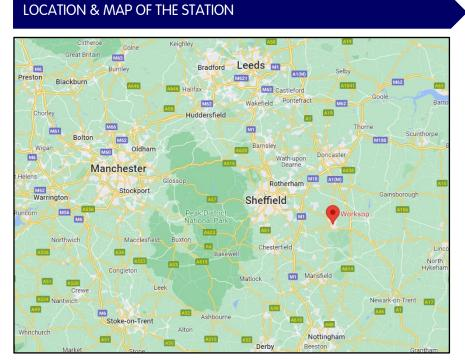


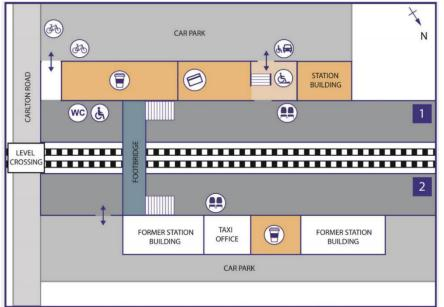
STATION INFORMATION

Staffed Station Open from o6:00 – 23:00

CURRENT RETAIL OFFER

Pub



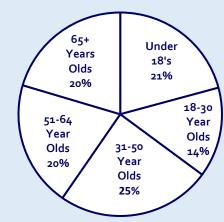




LOCAL DEMOGRAPHICS

Total Population: 49,429

- Average Household Income: £37,033
- Typical Occupation: Elementary Occupations
- Households with no car: 23%
- Level 4 Qualifications or above: 19%



POP-UP OPPORTUNITIES

To enquire about pop-up retail opportunities, contact Space & People by using the QR code or press here.



PERMANENT OPPORTUNITIES

To enquire about permanent opportunities, contact Lambert Smith Hampton by using the QR code or press <u>here</u>.

